

Chetumal, Quintana Roo, a 30 de abril de 2019

UQROO/DGIP/223/19

"2019, Año del respeto a los Derechos Humanos"

Lic. Lorenzo Manuel Loera de la Rosa Director de Superación Académica Dirección General de Educación Superior Universitaria Subsecretaria de Educación Superior-SEP Presente

Anexo al presente me permito hacer llegar las Cédulas de Seguimiento Financiero y el Informe Financiero Parcial N° 18884 con corte al 31 de marzo de 2019, de Programa para el Desarrollo Profesional Docente, para el tipo Superior (PRODEP) correspondiente al primer trimestre del ejercicio 2019.

Asimismo, se hace llegar el USB que contiene la documentación soporte de la comprobación de gasto.

Atentamente

"Fructificar la razón: trascender nuestra cultura"

Dra. Lucelly Marianela Roldan Carrillo

Directora General

C.c.p.

Mtro. Jorge Manriquez Centeno. Director General de Administración y Finanzas UQROO. Minutario.

Expediente

LMRC/mtt*





UNIVERSIDAD DE QUINTANA RCO PROGRAMA PARA EL DESARROLLO PROFESIONAL DOCENTE, PARA EL TIPO SUPERIOR INFORME FINANCIERO PARCIAL: No. 51 CON CORTE AL: ENERO-MARZO DE 2019

					- 4			1 22								0.00	373,340.5
								-									
			T											-	_		
								Lond			1					-	-
		-	·	-												 -	-
														5-7-4			_
										1							0.
	The state of									100							0.
A-103.5-16-14326						102,180.00	21,241.86										0.
A/103.5/16/12041		1				102,180.00	32,532.75										123,421.
A-103.5-15-8150								100				2,07,100					134,712.7
-6-18-7757							34,200.00	+ +				2,644.60	1,272.35				3,916.
1-6-18-6469						21,798.00	41,292.00										34,200.0
A/103.5/17/7630			5 5	13,999.00	/												63,D90.E
ANEXOS	neración de Se apoyo al fons nocimiento perm							1	-								13,999.0

DRA. LUCELLY MARIANELA ROLDAN CARRILLO
RESPONSABLE INSTITUCIONAL

DR. ÁNGEL EZEQUIEL RIVERO PALOMO RECTOR

DIRECCIÓN DE SUPERACION ACA DEMICA

4

CEDULA DE COMPROBACIÓN DE GASTOS APOYO FEDERAL A PROFESORES DE TIEMPO COMPLETO Y EXBECARIOS

INSTITUCIÓN: PROYECTO:

UNIVERSIDAD DE QUINTANA ROO

PROGRAMA PARA EL DESARROLLO PROFESIONAL DOCENTE PARA EL TIPO SUPERIOR

CLAVE DEL ANEXO: 511-6/17-7630

APOYO A LA REINCORPORACIÓN DE EXBECARIOS PROMEP

ANEXO: VIGENCIA:

JULIO/2017-JUNIO/2018

UQROO-EXB-093 PEREIRA CORONA ALBERTO UQROO-EXB-095 DZAY CHULIM FLORICELY UQROO-EXB-103 VAZQUEZ TREJO ADELA

Informe Parcial No: UQROO-EXB-115 ZAPATA SANCHEZ JOSE LUIS

MPLIACIÓ!	REFE	31/DICIEMBE RENCIA DE PA			DATOS DEL PRE	STADOR DE SERVICIO	S						DESTINO DEI	GASTO (RUBRO))		-
HEQUE Y/O PAG	ORDEN DE O	FECHA DE CHEQUE Y/O ORDEN DE PAGO	BENEFICIARIO (S) (PROMEP)	R.F.C.	NOMBRE	FACTURA NÚMERO	FECHA	SERV	ICIO PRESTADO	BECA DE FOMENTO A LA PERMANENCIA	APOYO MENSUAL COMPLEMENT ARIO	GENERACION DE APOYO AL CONOCIMIENTO (BECARO)	BIENES MUEBLES	MATERIALES	SERVICIOS	ACERVO BIBLIOGRÁFIC O	TOTAL POR CHEQUE Y/O ORDEN DE PAG
20374520	13,999.00	13/02/2019	Adela Vazquez Trejo	LBA180207612	Adela Vazquez Trejo	132	22-dic-18	Adq. Ed	, Cómputo HP ENVY-3P				13,999.00				13,999
				 													
								-									
	-																
						1											
	13 999.00								SUMA	0.00	0.00	0.00	13,999.00	0.00	0.00	0.00	13,99

DRA. LUCELLY MARIANELA ROLDAN CARRILLO RESPONSABLE INSTITUCIONAL

13,999.00

5. E. R SUBSCIPLING! DE FINCACIÓN SUPERIOR UNIVERSITABLE DIRECCION DE SUPERACION ACADEMICA

DR. ÁNGEL EZEQUIEL RIVERO PALOMO

RECTOR

Página 1 de 1



CEDULA DE COMPROBACION DE GASTOS BECAS NACIONALES O INTERNACIONALES

INSTITUCIÓN: PROYECTO:

UNIVERSIDAD DE QUINTANA ROO

APOYO PARA REDACCION DE TESIS NACIONAL PARA OBTENER GRADO DE DOCTOR Y APOYO CONVENCIONAL NACIONAL PARA ESTUDIOS DE DOCTORADO

CLAVE DE ANEXO: ANEXO:

511-6/18-6469

APOYOS PARA ESTUDIOS DE POSGRADO DE ALTA CALIDAD

BECARIO: UQROO-119 OLIVARES MENDOZA JOSE ANTONIO vigencia: (Agosto/2018-Julio/2021)

UQROO-118 GONZALEZ FONSECA FREDY ISMAEL (REDACCION DE TESIS) vigencia: (abril/2018-diciembre/2018)

Informe Parcial No:

51

_	DEEE	RENCIA DE PAI	30		DATOS DEL PE	RESTADOR DE SERV	ricios					DEST	NO DEL GA	ASTO (RUBI	(0)		-	1
CHEQUE Y/O	ORDEN DE	FECHA DE CHEQUE Y/O ORDEN DE PAGO	BENEFICIARIO (S) (PROMEP)	R.F.C.	NOMBRE	FACTURA NÚMERO	FECHA	SERVICIO PRESTADO	MANUTEN CIÓN	C. COMPLENTAR A (COMPENSATOR A)	l N	COLEGIATUR A	SEGURO MÉDICO	INSTALA- CIÓN	TRANSPOR TE Y VIATICOS	MATERIAL DIDÁCTICO	GRADUA- CIÓN O TITULACIÓN	TOTAL PO CHEQUE Y ORDEN D PAGO
4056250	21,030.00	20-dic-18		OIMA7807146E3	Jose Antonio Olivares Mendoza	Rbo.sin núm.	19-dic-18	Pago beca mes de enero de 2019.	7,266.00	13,764.00								21,030.0
30471420	21,030,00	15-feb-19	Jose Antonio Olivares Mendoza	OIMA7807146E3	Jose Antonio Olivares Mendoza	Rbo.sin núm.	13-feb-19	Pago beca mes de febrero de 2019.	7,266.00	13,764.00								21,030.0
30581310		11-mar-19	Jose Antonio Olivares	OIMA7807146E3	Jose Antonio Olivares Mendoza	Rbo,sin nûm.	13-feb-19	Pago beca mes de febrero de 2019.	7,266.00	13,764.00								21,030.0
																	-	-
									-									-
						-												
	-																	
													MI					<u> </u>
-																		
											-						-	
																-		
										XIE								
					J			SUMA	21,798.00	41,292.00		-	-			-		63,090.0

63,090.00

DRA LUCELLY MARIANELA ROLDAN CARRILLO RESPONSABLE INSTITUCIONAL

DIRECCIÓN GENERAL DE EDUCACIÓN
SUPERIOR UNIVERSITARIA
SUPERIOR UNIVERSITARIA
EMPEGOIÓN DE SUPERACIÓN ACADEMICA
Página 1 de 1

DR. ÁNGEL EZEQUIEL RIVERO PALOMO

RECTOR



CEDULA DE COMPROBACION DE GASTOS BECAS NACIONALES O INTERNACIONALES

INSTITUCIÓN: PROYECTO:

UNIVERSIDAD DE QUINTANA ROO

APOYO CONVENCIONAL NACIONAL PARA ESTUDIOS DE DOCTORADO

ANEXO:

CLAVE DE ANEXO: 511-6/18-7757 VIGENCIA (AGOSTO/2018-JULIO/2021) APOYOS PARA ESTUDIOS DE POSGRADO DE ALTA CALIDAD

34,200.00

ECARIO:			7 BECERRA POLANCO N			STADOR DE SERVIC	ios			T-1		DEST	TINO DEL G	ASTO (RUB	RO)		-	
	REF	ERENCIA DE	PAGO		DATOS DEL FRES	I I I I I I I I I I I I I I I I I I I				C.			and the same of th	INICTALA	TRANSPOR	MATERIAL	GRADUA-	TOTAL POP
CHEQUE Y/C	ORDEN DE 30	FECHA DE CHEQUE Y/O ORDEN DE PAGO	BENEFICIARIO (S) (PROMEP)	R.F.C.	NOMBRE	FACTURA NÚMERO	FECHA	SERVICIO PRESTADO	MANUTEN CIÓN	RIA (COMPENSATO RIA)	41	COLEGIATUR A	MÉDICO	CIÓN	TE Y VIATICOS	DIDÁCTICO	CIÓN O TITULACIÓN	ODDEN DE
80506250	11,400.00		Manuel Antonio Becerra Polanco	BEPM770902N43	Manuel Antonio Becerra Polanco	Rbo. Sin.núm.	19-dic-18	Pago beca mes de enero 2019.		11,400.00								11,400.0
56896	11,400.00		Manuel Antonio Becerra	BEPM770902N43	Manuel Antonio Becerra Polanco	Rbo. Sin.nům.	13-feb-19	Pago beca mes de febrero 2019.		11,400.00								11,400.00
40581310		11-mar-19	Manuel Antonio Becerra	BEPM770902N43	Manuel Antonio Becerra Polanco	Rbo. Sin.nům.	11-mar-19	Pago beca mes de marzo 2019.		11,400.00								11,400.00
												-						
		(Tarely					-		-									
					1		-											
		-																
																	1000	
																		-
				-														
															71			
																		<u> </u>

34,200.00

DRA. LUCELLY MARIANELA ROLDAN CARRILLO RESPONSABLE INSTITUCIONAL

SUMA

34,200.00

DR. ÁNGEL EZEQUIEL RIVERO PALOMO

Página 1 de 1



CEDULA DE COMPROBACION DE GASTOS

BECAS NACIONALES O INTERNACIONALES

INSTITUCIÓN:

UNIVERSIDAD DE QUINTANA ROO

PROYECTO:

BECA CONVENCIONAL NACIONAL PARA ESTUDIOS DE DOCTORADO

CLAVE DE ANEXO: DSA/103.5/15/8150

ANEXO: BECARIO: BECAS

UQROO-107 ROBERTO ACOSTA OLEA

UQROO-111 EMMANUEL TORRES MONTALVO

			2100		DATOS DEL PREST	ADOR DE SER	RVICIOS		W			DEST	INO DEL G	SASTO (RUI	BRO)			,
CHEQUE Y/O C		FECHA DE FECHA DE CHEQUE Y/O ORDEN DE PAGO	BENEFICIARIO (S) (PROMEP)	R.F.C.	NOMBRE	FACTURA NÚMERO	FECHA	SERVICIO PRESTADO	MANUTEN CIÓN	C. COMPLENTARI A (COMPENSATORI A)	N N		SEGUR O MÉDICO	INSTALA- CIÓN	TRANSPOR TE Y VIATICOS	MATERIAL DIDÁCTICO	GRADUA- CIÓN O TITULACIÓN	TOTAL PO CHEQUE Y/ ORDEN DE PAGO
88795037	3,916.95	01-ene-19	Karina Amador Soriano	CVA041027H80	Concesionaria Vuela Compañía de Aviación SAPI de CV	F-1055106	26-nov-18	Pg. Reembolso transporte aéreo Karina Amador Soriano							2,644.60			2,644.6
				LSC860522T94	Libreria del Sótano Coyoacán SA de CV	PBL46100	24-ene-18	Pg. Reembolso adquisición de material didáctico Karina Amador Soriano								470.00		470.0
				LSC860522T94	Librería del Sótano Coyoacán SA de CV	PBL46101	24-ene-18	Pg. Reembolso adquisición de material didáctico Karina Amador Soriano								802.35		802.3

3,916.95

DRA LUEELLY MARIANELA ROLDAN CARRILLO RESPONSABLE INSTITUCIONAL

S. E. P. SUBSECRETARIA DE FOUDMON

DR. ÁNGEL EZEQUIEL RIVERO PALOMO

3,916.95

RECTOR



CEDULA DE COMPROBACION DE GASTOS

BECAS NACIONALES O INTERNACIONALES

INSTITUCIÓN: PROYECTO:

UNIVERSIDAD DE QUINTANA ROO

APOYO CONVENCIONAL AL EXTRANJERO PARA ESTUDIOS DE DOCTORADO

CLAVE DE ANEXO: DSA/103.5/16/12041 ANEXO:

APOYOS PARA ESTUDIOS DE POSGRADO DE ALTA CALIDAD

BECARIO: UQROO-116 ZANIER VISINTIN ALESSIO Informe Parcial No:

	pro	ERENCIA DE PA	AGO	1	DATOS DEL PRE	STADOR DE SER	VICIOS					DES	TINO DEL GA	STO (RUBRO)			
CHEQUE Y/O	ORDEN DE	FECHA DE CHEQUE Y/O ORDEN DE PAGO	BENEFICIÁRIO (S) (PROMEP)	R.F.C.	NOMBRE	FACTURA NÚMERO	FECHA	SERVICIO PRESTADO	MANUTEN CIÓN	C. COMPLENTA RIA (COMPENSATO RIA)	INSCRIPCIO N	COLEGIATURA	SEGURO MÉDICO	INSTALA- CIÓN	TRANSPOR TE Y VIATICOS	MATERIAL DIDÁCTICO	GRADUA- CIÓN O TITULACIÓN	TOTAL PO CHEQUE Y ORDEN DI PAGO
60506250	46,532.46	20-dic-18	Alessio Zanier Visintin	ZAVA560803F72	Alessio Zanier Visintin	Rbo. S/num	19-dic-18		35,295.00	11,237.46			-					46,532.4
20471420	43,961.60	15-feb-19	Alessio Zanier Visintin	ZAVA560803F72	Alessio Zanier Visintin	Rbo. S/num		Pg. Beca mes de febrero 2019. Pg. Beca mes de	33,345.00	10,616.60								43,961.6
20581310	44,218.69	11-mar-19	Alessio Zanier Visintin	ZAVA560803F72	Alessio Zanier Visintin	Rbo. S/num		marzo 2019.	33,540.00	10,678,69								44,218.6
										I E								
								75 7 81										
							- total	A COUNTY										
													-					
											, i							
											/			-	1			
										215								
X																		-

134,712.75

SUMA

102,180.00 32,532.75

134,712.75

DRA. LUCELLY MARIANELA ROLDAN CARRILLO RESPONSABLE INSTITUCIONAL

DR. ÁNGEL EZEQUIEL RIVERO PALOMO RECTOR





CEDULA DE COMPROBACION DE GASTOS BECAS NACIONALES O INTERNACIONALES

INSTITUCIÓN: PROYECTO:

UNIVERSIDAD DE QUINTANA ROO

CLAVE DE ANEXO:

APOYO CONVENCIONAL AL EXTRANJERO PARA ESTUDIOS DE DOCTORADO

DSA/103.5/16/14326 vigencia: (nov./16-oct./19)

Informe Parcial No:

51

123,421.86

ECARIO:		04110011	4 REYES VELAZQUEZ A										DEST	CINO DEL G	ASTO (RUB	90)			
	RE	ERENCIA DE	PAGO		DATOS DEL PREST	ADOR DE SERVIC	cios	-					UESI	INO DEL G	AS TO (ROB	NO)			
CHEQUE Y/O PA	O ORDEN DE GO	FECHA DE CHEQUE Y/O ORDEN DE PAGO	BENEFICIARIO (S) (PROMEP)	R.F.C.	NOMBRE	FACTURA NÚMERO	FECHA	SERVICIO PE	RESTADO	MANUTEN CIÓN	C. COMPLENTA RIA (COMPENSATO RIA)	1 M	COLEGIATUR A	SEGURO MÉDICO	INSTALA- CIÓN	TRANSPOR TEY VIATICOS	MATERIAL DIDÁCTICO	GRADUA- CIÓN O TITULACIÓN	TOTAL POR CHEQUE Y/O ORDEN DE PAGO
	40,000,00	00 41: 40	Amparo Reyes Velazquez	DEV/4630723M66VA	Amparo Reyes Velazquez	Rho Sin núm.	19-dic-18	Pago de beca	enero	35,295.00	7,337.36								42,632.36
10506250	42,632.36		Amparo Reyes Velazquez Amparo Reyes Velazquez		Amparo Reyes Velazquez			Pago de beca	febrero	33,345.00		V T		E. 1					40,276.98
10581310					Amparo Reyes Velazquez			Pago de beca	marzo	33,540.00	6,972.52								40,512.52
								¥											
												4.73							
									4										
											1								
						1													
						1													
	-	11-2			1														

123,421.86

DRA. LUCELLY MARIANELA ROLDAN CARRILLO RESPONSABLE INSTITUCIONAL

102,180,00

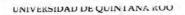
SUMA

21,241.86

DIRECCIÓN GENERAL DE EDUCACIÓN SUPERIOR UNIVERSITARIA DIRECCIÓN DE SUPERACIÓN ACADÉMICA

DR. ÁNGEL EZEQUIEL RIVERO PALOMO RECTOR







PROGRAMA PARA EL DESARROLLO PROFESIONAL DOCENTE, PARA EL TIPO SUPERIOR INFORME FINANCIERO ACUMULADO No. 51 CON CORTE AL: MES DE MARZO DE 2019

06 MAY 2019

				Acervo	Material		Cuota Compensatoria	fomento a la	Generacion de apoyo al conocimiento	Inscripcion	Colegiatura	Seguro Médico	Instalacion	Transportes y Viaticos	Graduacion y Titulacion	Estancias Cortas	Profesores Visitantes	Total
RUBROS	Servicios A	lateriales	Bienes Muebles E	Bibliografico	Didactico	Manutencion	Compensatoria	permanencia	.onocimento .	iliscripcion star	30.08.00.00	T.C. Spore C. Landson		DIF	ECCION .	ELVE	CILIUT I	THE WOR
NEXOS					1													605,755.9
QROO-97-01	220,062.93	73,00	334,825.70	50,794.33						-								2,952,680.2
JQROO-97-02			2,745,443.71	207,236.54														278,157.1
JQROO-97-03	137,666.86		119,277,80	21,212.51						32,343.60	58,571.44	0.00	3,367.11	152,135.97	5,147.50			905,467.0
JQROO-98-02-01	1			43,122.42		610,779.00	- Arctica				1,196.80		7,913.38	57,518.98	9,850.00			1,100,624.7
QROO-98-03-01				8,188.49		915,453.48	86,160.00			8,682.65	1,180.00	3,001.00	1,010.00	19,028.43	248.75			839,066.2
JQROO-99-01-01				8,836.08		706,953.00	104,000.00			196,318.74	47,505.69	7,789.86	5,474.45	36,767.47	5,532.00			707,258.6
JQROO-99-03-01				7,517.13	1	400,353.26	-			195,316.74	47,303.03	7,765.00	5,474.40	4,553.25				416,266.3
JOROO-99-03-02				11,003.05		400,710.00				00.700.00		18,455.20	12,233.56	24,995.96	1,250.37			466,576.3
JQROO-99-04-01				9,536,91		303,337.66				96,766.69	_	10,455.20	12,233,30	24,000.00	1,200.0			227,260.0
JQROO-99-04-02				10,000.00		217,260.00					-							338,008.8
JQROO-2000-01		11,677.11	278,116.80	45,858.97	2,356.00	0.00					-			0.00				14,000.0
JQROO-2000-02-01				0.00		14,000.00					440.040.00	0.00		10,391.60				898,347.6
JQROO-2000-03-01				11,772.47		546,825.00		-		215,738.90	113,619.66	0.00		20,904.52	W-3.2.2V			287,906.4
UQROO-2000-04-01				5,000.00		197,630.95		-		43,618.00	10,000.00			7,535.70	10,700.00			385,583.9
UQROO-2000-04-02				10,000.00		317,743.20				18,840.00	31,465.00		5,749.75	100,684.41				477,362.1
UQROO-2000-05-01				15,903.96		333,324.00	21,000.00				700,00		3,749.75	100,004,41	5,000.00			332,844.0
UQROO-2000-06-01				10,000.00		317,844.00	-	-							5,000.00			52,693.5
UQR00-2001-01	2,350.00	1,059.00	40,855.38		8,429.15		11.00	-						97,572.58	1,250.00	8	1	216,362.5
UQROO-2001-02-01			N. A. C. A.	9,540.00		54,000.00	54,000.00			No. (Nephra)		-		19,420.14	3,472.00			254,160.8
UQROO-2001-03-01				9,735.00		116,245.00	0.00			105,288.69				19,420,14	3,472,00			29,951.9
UQROO-2001-04				2.63	29,951.90							-						2,000.0
UQROO-2002-01			2,000.00		A					100		-				-		403,848.0
UQROO-2002-02-01				0.00		250,308.00	153,540.00			0.00	32.21	-		22,298.11				740,122.6
PROMEP/103.5/02/2241				1,328.66	17,294.76	531,732.58	136,940.59			23,857.48	6,670.49				3,866.80			230,898.1
PROMEP103.5/02/1535				9,857.96	6		165,616.00			3,452.92	706.42			47,398.02				788,346.4
PROMEP103.5/02/1536				26,087.83	2	344,270.83	130,409.62				238,742.03	24,629.22		24,206.95				194,424.7
UQROO-EXB-01-01			44,824.78		5,600.00			144,000.00										326,854.1
PROMEP/103.5/02/1418			46,329.20		30,777.62		-	204,000.00	45,747.30			-	0.00					639,784.0
UQROO-PTC-01-01			46,977.46		10,281.11		1000	444,000.00	105,302.35					33,223.17				195,861.3
UQROO-PTC-01-02	[] E. E.		36,527.98		23,133.41			136,000.00				-			-			150,421.0
UQROO-PTC-02-01			23,736.02		10,364.05			108,000.00	8,321.00									645,869.3
UQROO-PTC-02-02			127,688.94		22,753.15			492,000.00				-	3,427.30		1			61,778.7
UQROO-PTC-03-02			24,495.00		3,082.66			32,000.00					2,201.08		-			97,777.8
UQROO-PTC-04-02			23,216.20		6,561.63			68,000.00					V/22.50 C	-				119,256.0
UQROO-PTC-103.5/02/2341			50,113.25	2,007.2	9 1,760.06		-	64,000.00					1,375.40		-			
PROMEP103.5/02/2188	V.	1,023,50	75,061.65		1,244.00									-				118,000.0
PROMPE103.5/03/991				10,000.0	0		108,000.00							-			1	
PTC-103.5/03/1145			124,488.32		2,484.43			312,000.00				-	-				-	438,972.7
PTC-103.5/03/1144	1,626.00	12,724.05	53,100.10		8,000.00		60,000.00	240,000.00	161,610.88			-	7,810.00		1000		-	544,871.0
PROMEP103,5/02/2384							75,864.0	0						THE ZEALS	2,845.00			78,509.0
PROMEP103.5/03/1624				7,342.9	4 3,677.87	506,782.50	593,288.9	9		292,261.61	167,473.82	2		13,224.00	1		1	1,584,051.7
PROMEP103.5/03/2700			78,698.62		8,653.57							-			1		1	87,352.1
PTC103.5/03/2565		153,413.16	198,050.35		16,673.40			614,000.00	106,598.46			-				-	+	1,088,735.3
PROMEP103.5/03/2186					19,623.79	544,950.00	658,390.0	0		6,000.00	30,000.00	0		1,340.00			+	1,261,803.7
PROMEP103.5/03/2187				10,577.7	1	798,644.7	353,060.2	1		13,666.73		8,446.00		36,209.40	10,843.80		4	1,231,448.6
PROMEP103.5/04/1080			28,551.05		399.00			96,000.00					990.00					125,940.0
			171,558.57		2,035.05			528,000.00									-	701,593.6
PTC103.5/04/1382 PROMEP103.5/04/1126	-		1,1,000,07		13,852.23	616,879.4	453,530.1	6		21,264.94		8,983.98	3	22,145.17	7			1,136,655.5



P



ŽĒS.

PROGRAMA PARA EL DESARROLLO PROFESIONAL DOCENTE, PARA EL TIPO SUPERIOR INFORME FINANCIERO ACUMULADO No. 51 CON CORTE AL: MES DE MARZO DE 2019

SUBSECULE TABLE THOR

								Beca de	Generacion de			en de la companya de La companya de la co			061	fil 20	7	
					Material		Cuota	fomento a la 🦠	apoyo al	nscripcion	Colegiatura	Seguro Médico	Instalacion	Transportes y Viaticos	Graduacion y Titulacion	Estancias Cortas	Profesores Visitantes	Total
	Servicios 🗼 🦫 I	Materiales (E	ienes Muebles I	Bibliografico	10,000.00	Manutencion 508,933.00	Compensatoria 425,308.00	permanencia 🚑	CONCLINENCE	ins cripcioniesse	Colegiatorases	MCG100753112	NISTERIOR OF THE SECOND	13,499.30		7. 2 la	2001	957,74030
PROMEP103.5/04/1125		109,678.36	86,014.59		14,143.21	000,000.00	420,000.00	456,000.00	207,468.50					DIDE			115.0	873,304.66
EXB103.5/04/1383	59,918.81	150,060.33	00,014.55	13,109.40	17,170,27									Dice	23-	1	1 1	223,088.54
PROMEP103.5/04/1290	10.016,66	150,000.55	85,653.15	10,100.10	1,448.00			288,000.00						DIRECT	10/12 4			375,101.15
PTC103.5/04/2903	13,500.00	105,663.39	58,287.00		16,136.27			300,000.00	154,443.94						1			648,030.60
PTC103.5/04/2835	13,500.00	105,005.55	73,402.65	15,000.00	2,219.10			284,000.00	96,559,65			1				1		471,181.40
PTC103.5/04/2986			28,225.62	10,000.00	2,2,0,10				76 T 16									28,225.62
PERFIL103.5/04/1517 PROMEP103.5/04/2484		7	20,220.02		17,965.00	552,216.00	474,640.00			28,300.00				4,355.69	1,382.00			1,078,858.69
PTC-103.5/05/368		88,536.07	222,305.15					228,000.00	150,734.96									689,576.18
	108,867.44	19,972.24	958.30			(129,797.98
CA-103.5/04/1095 PERFIL103.5/04/2550	100,007,44	15,512.24	24,596.20															24,596.20
PROMEP-103.5/04/1905		108,516.64	22,104.95													364,433.96	94,922.13	589,977.68
PROMEP-103.5/05/1579		100,010.09	22,104.00		10,161.27		-10,161.00											0.27
	86,054,38	130,326.75	294,302.68		1111111			700,000.00	33,767.04									1,244,450.85
PROMEP-103.5/05/1707 PROMEP-103.5/05/1578	80,034.38	100,020.10	234,002.00		22,592.15	1,532,506.35	893,559.48			37,352.26	2,674.58	52,883.57		59,839.96	11,669.08	I F		2,613,077.43
PROMEP-103.5/05/1660	232,057.59	80,103.06	398,605.56		LEGOCATIO	1,000,000		428,000.00	85,294.70									1,224,060.91
PROMEP-103.5/05/1858	232,031.39	30,382.98	43,290.34		- 3												3-1	73,673.32
PROMEP-103.5/06/2029		50,502.00	40,230.04		28,803.72	523,152.00	1,174,392.00			97,400.00				86,917.52				1,910,665.24
PROMEP-103.5/06/453		19,798.55	97,150.50	10,261.10	20,000.12									3		11.00		127,210.15
PROMEP-103.5/06/2054		15,750.00	57,100.00	10,20,110	4,784.13	126,616.09	532,491.14	100										663,891.36
PROMEP-103.5-07-1621		1,548.00	122,391.05	20,664.23		Tale (1						144,603.28
PROMEP/103.5/07/1949		1,010.00	TEE, OS TIES	20,000	46,673.40	2,491,543.69	761,492.08			332,880.38	470,642.88	100,715.92		83,187.18	18,486.09			4,305,621.62
PROMEP 103.5/07/1899		4,343.00	112,047.75	11,964.13														128,354.88
PROMEP 103.5/07/2331		54,658.60	119,170.58	940.00				204,000.00	18,446.00					18,304.37				415,519.55
PROMEP 103.5-07-1834		01,000.00	1101110100		19,454.01	791,674.00	647,246.00							8,797.35				1,467,171.36
PROMEP 103.5/07/2102					10,485.20	772,082.43	206,788.95				31,607.40	10,556.10		22,058.43				1,053,578,51
Control of the Contro		5,545.54	225,916.67		16,930.72			520,000.00										768,392.93
PROMEP 103.5/07/3048 PROMEP 103.5/07/2581	156,089.10	388,590.99	714,616.47	19,501.00	7.0,000,1			540,000.00	116,439.74					157,757,38				2,092,994.68
	6,273.00	25,733.99	492,886.73	20,707.10	12,445.44			1,612,000.00	38,369.79									2,208,416.05
PROMEP 103.5/08/3311	37,651.24	13,040.43	79,660.18	10,026.60	10,450,44			126,000.00	37,487.13					3,230.71				307,096.29
PROMEP 103.5/08/3312	37,031.24	15,045.45	70,000.10	10,020.00	29,967.08	745,398.37	856,306.82			2,100.00	10,310.00			9,942.77	2,352.92			1,656,377.96
PROMEP/103.5/08/3461		3,550.00	193,171.91	4,611.00	20,007.00	7 10,000.00												201,332,91
PROMEP 103,5/08/3010	-	3,350.00	193,171.91	4,011,00	14,950.00	583,650.00	347,855.40				412,359.21	27,793.88		22,503.74	2,384.57			1,411,496.80
PROMEP/103.5/08/3462	9 209 29	89,934.08	194,877.16		14,000.00	000,000,00		132,000.00	19,184.99									444,204.61
PROMEP/103.5/08/5209	8,208.38	862.50	56,785.60	108,921,19				204,000.00	19,185.00								1	402,383.58
PROMEP 103.5/08/5208	12,629.29	602.30	30,703.00	100,321.10	18,780.00	938,945.63	187,789.12	1		97,713.34		44,015.27		20,526.97	14,932.08			1,322,702.41
PROMEP 103.5-08-3463					32,150.35	916,304.00	1,737,360.00							14,532.52			4 1	2,700,346.87
PROMEP 103.5-09-4365	220 220 00	400 540 47	233,081.50	7,730.96	32,130.33	310,004.00	1,707,000.00		109,997.31								63,780.70	1,111,211,27
UQROO-CA 103.5-09-1223	587,110.33	109,510.47	285,712.59	20,693.86				100	100,001,01									318,817.92
PROMEP 103,5-09-3707	440 500 50	12,411.47	77. 60.7	1,333.00			78,000.00	380,000.00	73,340.56									1,504,597.15
PROMEP-103.5-09-4242	142,580.52	316,186.55	513,156.52	1,333.00			77,000.00	67,000.00	8,738.75									441,264.07
PROMEP/103.5/10/4924	30,388.50	87,579.24	170,457.58 63,949.93				22,000.00	144,000.00	20,973.00	II			1.00					268,819.11
PROMEP 103.5-10-7302	15,575.00	2,321.18		10,368.91			100,000.00	548,000.00	57,675.75					7				1,671,272.58
PROMEP 103.5/10/4925	209,360.33	291,581.07	454,286.62	10,300,91	F 72 13	261,576.00	532,656.00	040,000.00	01,010.10	22,915.00	3,600,00	1		4,120.83				830,290.83
PROMEP 103.5/10/5754	4229	0.007.10	244 807 00	8,202.62	5,423.00	201,370.00	552,000.00				1555,00							253,595.56
PROMEP 103.5/10/4576	568.41	2,927.43	241,897.20	8,202.62													273,254.97	2,430,661.68
PROMEP 103.5-10-8158	2,157,406.71			7	39,398.22		1,112,600.00			6,666.32	6,735.32			161,273.79				1,326,673.65
PROMEP-103.5-10-7111	3447324	601	070	76 762 55	39,398.22		264,000.00	642,000.00	87,336.00	30,000,02	-,, 00.02					47		2,316,480.50
PROMEP 103.5/11/3917	163,454.94	204,702.13	878,279.65	76,707.88	2 575.50	4 757 400 00	385,504.48	042,000.00	07,000,00	462,632.94	955,132.38			18,973.62	Ex			3,083,239.02
PROMEP 103.5-11-5654					3,575.60					32,450.00	11,500.00			4,678.89	8,186.00			600,912.89
PROMPP-103 5-11-5653		1				385,098.00	159,000.00			32,430,00	11,000.00	-	-	1 10.0.00	3.55,40			

4

2



295

PROGRAMA PARA EL DESARROLLO PROFESIONAL DOCENTE, PARA EL TIPO SUPERIOR INFORME FINANCIERO ACUMULADO No. 51

CON CORTE AL: MES DE MARZO DE 2019

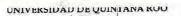
0 6 MAY 2019

SUPERIOR

	3			TOPIC OF CHICAGO, SAI	defluers agained	IC 4 s anni ten land	r volume and a	SALES OF CASE OF	MA STANDARDS	STEEL STEEL STEEL	Contract of	CHEST COLUMN	南京 高 克	以 等	4 4 5 7 1	Washing Art		是就自由特殊的
							В	leca de	Generacion de		1204			Transportes y	Graduacion y	Estancias	Profesores	
				Acervo	Material	Hamidanslan	Cuota fo Compensatoria p		apoyo al conocimiento le	nscripcion	Colegiatura	Seguro Médico	Instalacion		Titulacion	Cortas	Visitantes	r Total
RUBROS			Bienes Muebles		Didactico 1111	Manutencion	144,000.00	114,000.00	18,195.00					2	PERMIT	ADVERS	April	616,753.21
UQROO-PTC-103,5-11-3923	61,815.36	34,052.93	223,784.52	20,905.40			[44,000.00	114,000,00	10,100.00					DIRECCIÓ	NUE SU	ERACIO	ACADEMI	368,273.30
PROMEP 103.5-11-5272		4,393.79	333,597.64	30,281.87				_	25,760.00								10,214.00	218,191.17
PROMEP 103.5-11-1056	96,755.95	40,232.40	45,228.82			-	84,000.00	72,000.00	20,014.50				1					377,976.56
PROMEP 103.5/11/6661	103,901.43	66,610.52	18,697.51	12,752.60			84,000.00	93,834.00	20,014.30						V = -	1		393,657.22
PROMEP 103.5/11/6662	106,482.37	98,586.84	94,754.01		50 000 44		4 000 004 00	55,654.00		57,150.00	20,750.00		A	5,000.00				1,902,263.53
PROMEP/103.5/12/5055				3.0.0.0	11,350.65	784,728.00	1,023,284.88	422 000 00	43,224.96	37,130.00	20,750.00							746,230.43
PROMEP 103.5/12/3948	17,683.80	195,512.14	234,219.17				109,000.00	132,000.00										804,063.11
PROMEP 103.5/12/3949	62,480.98	28,900.95	145,982.61	53,948.57			132,000.00	358,000.00									60,119.26	1,182,665.75
PROMEP/103,5/12/2148	640,029.75	57,510.38	15,548.15	84,358.71			Tola Access	28,000.00	297,099.50		839,523.04			31,458.96				1,711,368.56
PROMEP-103.5-12-5286			5		16,823.56	633,510.00	190,053.00	2011111			639,523.04							342,749.58
PROMEP 103.5/12/8308	27,562.56	149,996.03	69,232.69	5,000.00			-	72,000.00	18,958.30								118,202.19	570,313.51
PROMEP 103.5/12/4600	321,770.50	4,070.46	25,520.36	13,500.00					87,250,00									367,677.78
PROMEP 103.5/12/4373	19,296.18	7,431.97	327,069.41	13,880.22						A. 76. 34			-	7,652.55		1		1,003,624.55
PROMEP/103.5/13/5656					18,750.00	495,152.00	446,070.00			36,000.00								2,799,363.20
PROMEP/103.5/13/5654					31,917.59	1,152,925.00	599,985,43			485,922.58	466,586.00			62,026.60		1		433,877.06
PROMEP 103.5-13-6725	45,125.00	118,043.07	143,708.99				55,000.00	72,000.00		_	-							287,483.90
PROMEP-103.5-13-6724	50,000.00	30,278.42	103,568.48	10,000.00			29,000.00	41,000.00	23,637.00			-		-				173,432.57
PROMEP-103.5-13-6072		15,545.38	139,596.99	18,290.20									-	-		-	12.100.01	366,178.59
PROMEP 103.5/13/7277	131,373.99	123,035.45	29,580.14						69,000.00							-	13,189.01	266,531.22
PROMEP 103,5/14/6682		23,494.52	222,948.38	20,088.32								-				-		
DSA-103.5-14-7493	38,955.55	43,426.50	81,696.38				18,000.00	58,093,50	20,467.50						-	-		260,639,43
DSA 103.5-14-10385	8,000.00	42,931.23	288,338.69		(a 7 - 7			72,000.00	24,560.96						-	-		435,830.88
DSA-103.5-14-7494	25,259.00	39,976.60	106,753.95	6,226.00			84,000.00	72,000.00	24,561.00						-	-		358,776.55
DSA 103,5-14-10386	32,000.00	16,440.38	291,557.60				11,000.00	72,000.00	24,561.00			1				+		447,558.98
DSA 103.5-14-8003	45,186.70	4,455.11	14,498.00				1		34,500.00							-		98,639,81
DSA/103.5/15/6924	86,588.36	74,633.17	248,099.64	10,000.00			168,000.00	144,000.00	25,587.00							-		756,908.17
DSA/103.5/15/6925		1,484.93						480,000.00								-		749,655.20
DSA-103.5-15-6304			7.7		4,860.66	1,023,165.00	448,146.00				1,284,549.43	38,400.01		4,294.00			1	2,803,415.10
DSA-103.5-15-8150	4	1 3			7,140.65	784,728.00	2,209,253.76			54,000.00		/		8,357.62				3,063,480.03
DSA 103.5-15-10829	37,723.69	39,981.46	202,813.96	13,528.00			60,000.00	72,000.00	25,587.10									451,634.21
with the second second second second	6,000.00																100	6,000.00
DSA 103.5-15-9707	361,997.66	The street of th	166,966.78	16,480.68					110,174.00								55,777.92	841,927.91
DSA 103.5-15-11089	301,357.00	130,330.01	18,898.10				M III											18,896.10
DSA-103.5-14-11603		19,741.08	V									1						171,335.21
DSA-103.5-15-8692	47.744.07		22,614.36	A TONE OF			11		8,000.00				14				22,433.99	120,759.72
DSA 103.5-15-10528	47,711.37	W. 75. 5		20,000.00					72,000.00								85,799.74	297,930.26
DSA 103.5-15-14192	73,178.63							5	7.31									33,372.00
DSA 103.5-16-3552	33,372.00			-	9,952.30		106,550.00					100		10,700.00	14,350.00	0		141,552.30
DSA-103.5-16-6118	-			2 200 00			100,000.00	188,000.00										299,449.56
DSA 103.5-16-10295		316.95	72.00					140,000.00				1					1	209,718.30
DSA 103.5-16-11019	-	1000	69,718.30	A CONTRACTOR				140,000.00				4						210,736.25
DSA-103.5-16-7581	5 580775	2,913.86	175,988.20	31,834.19														23,114.42
DSA 103.5-16-8370	23,114.42	2				020 275 00	200 221 00		7 1 - //					23,807.00				1,250,403.00
DSA-103.5-16-12041	9	-			4.000	930,375.00	F F F F F F F				8,678.23	3		22,998.14				1,240,155.85
DSA-103.5-16-14326			1 1 1 1 1 1 1 1	-	2,000.00	998,835.00	207,044,48		24,000.00		0,0.0.2							165,730.40
DSA-103.5-16-9766	77,859.05		55,472.95	5	-				24,000.00									1,296.00
DSA-103.5-16-13499	1,296.00				-												59,940.00	184,685.62
PRODEP 511-6-17-1377	103,743.52		21,002.1		-				440.0000					111				1,220,482.70
DSA 103.5-17-7630	259,949.24	232,258.42	257,836.6	1 18,285.53	3		126,000.00	216,000.00	110,152.90									9,663.00
511-6/17-10045	9,663.00							-	-									7,179.52
511-6/17-12719	7,179.52	2		4				-				1		-	-	-		

1

3





PROGRAMA PARA EL DESARROLLO PROFESIONAL DOCENTE, PARA EL TIPO SUPERIOR

A Storem Source	INFORME FINANCIERO ACUMULADO No. 51	April .	, 199
	CON CORTE AL: MES DE MARZO DE 2019	15	

UBROS S				Acervo	faterial .		Cubta	fomento a La	poye al	leccincion	Colegiatura	Seguro Médico	Instalacion	Transportes y Viaticos	Craduacion y Itulacion	stancias ortas	Profesores Visitantes	Total
UBROS S	ervicios A. A	Materiales	Bienes Muebles	Bibliografico	(dactico/	Manutencion	Compensacorta	permanencia	O TO STATE OF THE									68,118,
11-6/17-9281			68,118,13							-		-						33,869.
11-6/18-3392	33,869.00										7-21		-32-		J. 88 - 1			20,381.0
11-6/18-3333	20,381.00						11				-			- 1				91,200.0
11-6/18-7757							91,200.00		-		00.007.50			13,507.83	9,706.00			285,346.8
11-6(18-6469					10,000.00	58,128.00	165,168.00				28,837.00		- 12	10,007.00	5,100.00			37,444.6
11-6-18-5823			37,444.61						-									33,022.0
11-6-18-8548		1,120.00	31,902.06						-									
									539 141	-								
							1-2							-		-		
											-					_	-	
			7									- 1			-		-	
			Li,)							-		_		
						Levin							-			-	-	
														-		-		
								4							-	-		
												ì						-
-														-				
															4			
	200	1 004 000 00	16,097,282.09	1,364,706.34	740 270 12	28 294 688.24	20.923.204.59	13,781,927.50	2,893,063.52	2,831,583.77	5,260,136.82	348,330.01	50,542.03	1,655,857.55	144,807.96	364,433,96	857,623,91	107,376,564.7

DRA LUCELLY MARIANELA ROLDAN CARRILLO RESPONSABLE INSTITUCIONAL

DR.ÁNGEL EZEQUIEL RIVERO PALOMO

RECTOR

S.E.R. SUPSECRETARIA DE FRANCISCO SUPERIOR

SUPPRETATION -- TOTACTON

Fecha de Actualización 29 de abril de 2019 0 6 MAY 2019



NUMERO DE CUENTA 27339-1 BBVA BANCOMER PROMEP/PRODEP GLOBAL UNIVERSIDAD DE QUINTANA ROO

						Caramera, escori successoration la	A CONTRACTOR CONTRACTOR	The second secon	
THE STATE OF	Committee Committee		COSTO DEL	Agent Company Bridge	PAGO A	REINTEGROS	EJERCIDO	Transferencia a:	SALDO
Control of the contro	ASIGNADO	RENDIMIENTO	FIDEICOMISO	RENDIMIENTO NETO	FIDEICOMISARIOS	REMIEGROS	NETO	and the second second second second	POR EJERCER
MES		BRUTO	HONORARIOS	NEIU	FIDEICOMISACIOS		A STEAM OF THE STATE	CONTRACTOR STATES	3.44 10.84 15.84 15.
Talk Hasalaskin all	ASPER BEFORE	S PERSONAL PORCE	E I.VA: y OTROS	(4= 2-3)	(5)	(6)	(7=5-6)	(8)	(9=1+4-7-8)
Color Service	(1)	(2)		Such matter and the such as a second					
	s 2,994,000.00	S 60,665.41	1	\$ 60,665.41			S -		\$ 3,054,665.41
ASIG. DIC - 96 ENE97	\$ 3,054,665.41		and the same in contrast of th		\$ 3,300.00		\$ 3,300.00		\$ 3,091,793.31
FEB97	\$ 3,091,793.31				\$ 70,000.00		\$ 70,000.00		\$ 3,067,188.99
MAR97	\$ 3,067,188.99				\$ 60,000.00		\$ 60,000.00		\$ 3,059,786.38 \$ 3,106,466.51
ABR97	\$ 3,059,786.38			\$ 46,680.13			\$ -		
MAY97	\$ 3,106,466.51			\$ 44,373.45	\$ 20,000.00		\$ 20,000.00		\$ 3,130,839.96 \$ 3,140,852.39
JUN97	\$ 3,130,839.96			\$ 10,012.43	\$.		\$		
JUL97	\$ 3,140,852.39						\$		\$ 3,213,366.18 \$ 2,787,517.31
AGO97	\$ 3,213,366.18		\$ 13,622.00				\$ 531,128.89		\$ (1,042.06
SEP97	\$ 2,787,517.31		\$ 66,497.01				\$ 2,809,924.25		\$ 2,830,932.29
OCT97	\$ (1,042.06		\$ 1,121.10		-	\$ 2,809,924.25			\$ 2,830,968.45
NOV97	\$ 2,830,932.29		\$ 1,084.94						\$ 2,864,048.66
DIC97	\$ 2,830,968.45		\$ 1,126.41	\$ 131,627.77	\$ 99,632.50				\$ 2,004,040.00
Asig-97	\$ 4,016,000.00			5 -			\$ -		\$ 6,877,687.19
ENE98	\$ 6,880,048.66	\$ 63,994.79					\$ 65,070.50		\$ 6,958,358.76
FEB98	\$ 6,877,687.19						~		\$ 6,962,683.08
MAR98	\$ 6,958,358.76	5 \$ 5,608.53					\$ - \$ 42,969.84		\$ 7,117,109.32
ABR98	\$ 6,962,683.08						\$ 42,969.84 \$ 136,145.25		\$ 7,050,673.29
MAY98	\$ 7,117,109.32						**************		\$ 7,101,183.12
JUN98	\$ 7,050,673.29						\$ 61,362.67 \$ 176,506.40		\$ 7,049,366.43
JUL98	\$ 7,101,183.12						e 170,000.40		\$ 7,451,704.06
AGO98	\$ 7,049,366.43						\$ 1,467,758.75		\$ 6,156,223.56
SEP98	\$ 7,451,704.08						\$ 480,014,08		\$ 5,916,945.88
OCT98	\$ 6,156,223.56	\$ 240,736.40	\$ -	\$ 240,736.40	\$ 480,014.08		\$ 400,014,00		
Asig-98	\$ 3,625,000.00			\$	\$ 125,010.85		\$ 125,010.85		\$ 9,662,499,65
NOV98	\$ 9,541,945.88			***************************************			\$ 814,046.90		\$ 9,110,930.33
DIC98	\$ 9,662,499.65						\$ -		\$ 9,279,839.45
ENE99	\$ 9,110,930.33						***************************************		\$ 9,492,099.35
FEB99	\$ 9,279,839.4		\$ 1,710.41	***************************************	3		\$ -		
Asig-98	\$ 458,000.00		1.074.50	\$ - \$ 88,230.60	\$ 310,825.63		\$ 310,825.63		\$ 9,727,504.32
MAR99	\$ 9,950,099.3			***************************************			\$ -		\$ 9,798,006.81
ABR99	\$ 9,727,504.33			***************************************			\$ 756,462.64		\$ 9,122,253.59
MAY99	\$ 9,798,006.8			**********************************			\$ 112,576.00		\$ 9,666,275.63
JUN99	\$ 9,122,253.59				*		\$ -		\$ 9,814,929.33
JUL99	\$ 9,666,275.6			***************************************			\$ 171,202.50		\$ 9,794,702.72
AGO99	\$ 9,814,929.3			***************************************			\$ -		\$ 9,960,270.09
SEP99	\$ 9,794,702.7		3 1,047.20	\$ 100,007.07	*		\$ -		
Asig-98 y 99	\$ 5,032,000.0		\$ 2,057.76	***************************************	\$ 78,966.32		\$ 78,966.32		\$ 15,117,924.90
OCT99	\$ 14,992,270.0	9 \$ 206,678.89 0 \$ 29,942.94	And the second second				\$ 414,203.99		\$ 14,730,854.41
NOV99	\$ 15,117,924.9			***************************************			\$ 3,035.25		\$ 14,946,439.44
DIC99	\$ 14,730,854.4 \$ 14,946,439.4			*************************************		\$ 3,035.25	\$ 608,981.59		\$ 14,526,845.89
ENE00	\$ 14,946,439.44 \$ 14,526,845.89						\$ 208,342.00		\$ 14,688,770.72
FEB00	\$ 14,525,845.8			***************************************			\$ 309,103.11		\$ 14,571,801.56
MAR00	\$ 14,571,801.5			***************************************			\$ -		\$ 14,722,955.78
ABR00	\$ 14,722,955.7			***************************************			\$ 167,871.00		\$ 14,731,476.93
MAY00 JUN00	\$ 14,731,476.9						\$ -		\$ 14,918,338.86
	\$ 14,918,338.8			***************************************			\$ 317,631.00		\$ 14,807,934.46
JUL00	\$ 14,807,934.4			***************************************		\$ 13,036.64	\$ 196,819.36		\$ 14,806,718.45



Fecha de Actualización 29 de abril de 2019

RENDIMIENTOS Y RECURSOS EJERCIDOS SEGÚN EL ESTADO DEL FIDEICOMISO No. 27339-1 DEL BANCO BANCOMER S.A. CON CORTE AL: 31 DE MARZO 2019.

MES		ASIGNADO (1)		RENDIMIENTO BRUTO (2)		FIDEICOMISO HONORARIOS E I.V.A. y OTROS (3)		RENDIMIENTO NETO (4= 2-3)	FI	PAGO A DEICOMISARIOS (5)	REINTEGROS		EJERCIDO NETO (7=5-6)	Transferencia a: (8)	4.00	SALDO OR EJERCER 0 = 1 + 4-7-8)
		14.806,718.45	10	186,002.85	Te	4.680.93	9	181.321.92	<u>s</u>	259.328.60		\$	259,328.60		\$	14,728,711.77
SEP00	- 3			202,160,45	-	6,617.24	*******	195.543.21		92,860.50		18	92,860.50		\$	14,831,394.48
OCT00		14,728,711.77				6.853.19	*******	212.042.79		67,791.50		18	67.791.50		\$	14,975,645.77
NOV00	\$	14,831,394.48	_	218,895.98	-		******		-	86.004.42		2	86.004.42		S	15,100,698.40
DIC00	\$	14,975,645.77	\$	217,735.37	\$	6,678.32	******	211,057.05				1.3	********		9	15,217,104.58
ENF - 01	S	15,100,698.40	\$	255,658.51	1 \$	6,967.33	\$	248,691.18	\$	132,285.00		1.3	132,285.00		Ψ.	10,2 17,104.00

S. E. P.

SUBSECRETARÍA DE FONCACIÓN

SUPERIOR

DIRECCIÓN GENERAL DE EL SUPERION UNIVERENTAL DIRECCIÓN DE SUPERACIÓN ACADEMICA

UNIVERSIDAD DE QUINTANA ROO



NUMERO DE CUENTA 27339-1 BBVA BANCOMER PROMEP/PRODEP GLOBAL

Fecha de Actualización 29 de abril de 2019 96 MAY 2019


- Marchell of the	MENDENDER DESIGNATION	Secretary and the second	COSTO DEL	RENDIMIENTO	PAGO A	REINTEGROS	EJERCIDO	Transferencia a:	SALDO
MES	ASIGNADO	RENDIMIENTO SERUTO	FIDEICOMISO HONORARIOS	NETO	FIDEICOMISARIOS	REINTEGROOM	NETO .	and DIRECTOR	POR EJERCER
in June 1	Successiving the second second	Section section in	E I.V.A. y OTROS	38.47. W. 11/1. Sep. 2	and of printing project and the	High army the letter	多多数 2000年66.00 00	settered for the second	Marie Alleria
101400-10401-004	(1)	(2)	(3)	(<= 2-3)	(5)	(6)	(7=5-6)	(8)	(9=1+4-7-8)
FED. 04	C 45 047 404 50	\$ 220,290.28	\$ 7,008,44	\$ 213,281.84	S 102.516.50		\$ 102,516.50		\$ 15,327,869.92
FEB - 01	\$ 15,217,104.58 \$ 15,327,869.92						\$ 131,496.03		\$ 15,398,955.82
MAR -01						7-00-00-00-00-00-00-00-00-00-00-00-00-00	\$ 138,625.30		\$ 15,466,049.89
ABR - 01 MAY - 01				***************************************			\$ 135,898.00		\$ 15,506,589.06
JUN - 01	\$ 15,466,049.89 \$ 15,506,589.06	A CONTRACT OF THE PERSON NAMED IN COLUMN 2		*********************************	the same of the sa		\$ 471,570.96		\$ 15,145,770.31
JUL - 01	\$ 15,145,770.31						\$ -		\$ 15,255,726.81
AGO - 01	\$ 15,255,726.81	The second secon		*********************************			\$ 104,774.00		\$ 15,237,750.73
Asig.01	\$ 1,569,783.00	30,000.01	7,007,10	\$ -	·		\$ -		
SEP - 01	\$ 16,807,533.73	\$ 109,829.86	\$ 7,558.91		\$ 253,808.00		\$ 253,808.00		\$ 16,655,996.68
OCT - 01	\$ 16,655,996.68						\$ 118,692.16		\$ 16,673,476.69
NOV - 01	\$ 16,673,476.69			*********************************			\$ 205,500.00		\$ 16,610,524.90
DIC - 01	\$ 16,610,524.90			***********************************			\$ 167,188.67		\$ 16,553,446.01
ENE - 02	\$ 16,553,446.01			\$ 84,379.07			\$ 229,658.90		\$ 16,408,166.18
FEB - 02	\$ 16,408,166.18			**********************************			\$ 314,037.36		\$ 16,185,584.69
Asig. 02	\$ 5,000,452.00	7		\$ -			\$ -		
MAR - 02	\$ 21,186,036.69	\$ 120,319.97	\$ 6,916,47	\$ 113,403.50	\$ 366,290.40		\$ 366,290.40		\$ 20,933,149.79
ABR - 02	\$ 20,933,149.79			\$ 98,106.01	\$ 463,555.29		\$ 463,555.29		\$ 20,567,700.51
MAY - 02	\$ 20,567,700.51		\$ -	\$ 103,260.38	\$ 509,810.97		\$ 509,810.97		\$ 20,161,149.92
JUN - 02	\$ 20,161,149.92			\$ 94,644.59	\$ -		\$ -		\$ 20,255,794.51
JUL - 02	\$ 20,255,794.51			\$ 136,348.58	\$ 506,612.82		\$ 506,612.82		\$ 19,885,530.27
AGO - 2002	\$ 19,885,530.27		\$ 9,335.24	\$ 99,750.00	\$ 281,023.33	1	\$ 281,023.33		\$ 19,704,256.94
SEP - 02	\$ 19,704,256,94		\$ 9,206.12	\$ 105,185.13	\$ 521,739.87		\$ 521,739.87		\$ 19,287,702.20
OCT - 02	\$ 19,287,702.20	\$ 108,601.98	\$ 8,723.51	\$ 99,878.47	\$ 316,223.57		\$ 316,223.57		\$ 19,071,357.10
NOV - 02	\$ 19,071,357.10		\$ 17,665.03	\$ 106,723.75	\$ 393,796.27		\$ 393,796.27		\$ 18,784,284.58
DIC - 02	\$ 18,784,284.58		\$ 8,474.59	\$ 102,991.24	\$ - 105,076.58	11	\$ 105,076.58		\$ 18,782,199.24
ENE - 2003	\$ 18,782,199.24	\$ 101,959.11	\$ 8,713.13	\$ 93,245.98	\$ 342,781.90		\$ 342,781.90		\$ 18,532,663.32
FEB - 2003	\$ 18,532,663.32	\$ 127,458.91	\$ 13,514.04				\$ 189,994.02		\$ 18,456,614.17
MAR - 2003	\$ 18,456,614.17	\$ 141,217.34	\$ 7,767.69	\$ 133,449.65		\$ 137,867.46	\$ 18,268.13		\$ 18,571,795.69
ABR - 2003	\$ 18,571,795.69	\$ 111,570.93	\$ 18,486.57	\$ 93,084.36			\$ 325,894.36		\$ 18,338,985.69
MAY - 2003.	\$ 18,338,985.69	\$ 153,832.45	\$ 12,950.51	\$ 140,881.94			\$ 256,885.10		\$ 18,222,982.53
JUN - 2003	\$ 18,222,982.53	\$ 76,328.13	\$ 14,995.19				\$ 123,956.42		\$ 18,160,359.05
JUL - 2003	\$ 18,160,359.05	\$ 79,898.85	\$ 18,305.33	\$ 61,593.52			\$ 268,364.30		\$ 17,953,588.27
AGO - 2003	\$ 17,953,588.27	\$ 56,341.23	\$ 16,462.08	\$ 39,879.15			\$ 71,302.06		\$ 17,922,165.36
SEP - 2003	\$ 17,922,165.36	\$ 75,613.83		\$ 60,151.01			\$ 810,232.16		\$ 17,172,084.21
OCT - 2003	\$ 17,172,084.21	\$ 72,680.70		\$ 59,136.35			\$ 129,766.40		\$ 17,101,454.16
NOV - 2003	\$ 17,101,454.16	\$ 46,184.74		\$ 28,898.54			\$ 313,420.76		\$ 16,816,931.94
DIC - 2003	\$ 16,816,931.94	\$ 92,340.66		\$ 77,379.85			\$ 90,566.45		\$ 16,803,745.34
ENE - 2004	\$ 16,803,745.34	\$ 81,596.00		\$ 68,595.11			\$ 120,929.10		\$ 16,751,411.35
FEB - 2004	\$ 16,751,411.35	\$ 57,128.23		\$ 40,811.43		1-1-1-1	\$ 335,747.87		\$ 16,456,474.91
MAR - 04	\$ 16,456,474.91	\$ 87,685.46					\$ 578,514.45		\$ 15,953,337.59
ABR - 04	\$ 15,953,337.59			\$ 43,332.44			\$ 508,043.93		\$ 15,488,626.10 \$ 15,251,402.58
MAY - 04	\$ 15,488,626.10			\$ 57,517.11		/	\$ 294,740.63		\$ 15,251,402.58
JUN - 04	\$ 15,251,402.58			\$ 55,587.42			\$ 417,655.58		\$ 14,721,645.85
JUL - 04	\$ 14,889,334.42			\$ 59,786.11			\$ 227,474.68		\$ 13,966,662.58
AGO - 04	\$ 14,721,645.85						\$ 819,417.52		\$ 13,579,546.40
SEP - 04	\$ 13,966,662.58			\$ 60,445.80			\$ 447,561.98		\$ 13,151,735.97
OCT - 04	\$ 13,579,546.40			\$ 61,457.54			\$ 489,267.97		\$ 12,788,359.97
NOV - 04	\$ 13,151,735.97			\$ 61,854.34			\$ 425,230.34		\$ 12,676,733.77
DIC-94	\$ 12,788,359.97	\$ 87,761.33	\$ 8,261.66	\$ 79,499.67	\$ 191,125.87		\$ 191,125.87		ψ 12,010,100.77



GLOBAL

Fecha de Actualización 29 de abril de 2019

MES		ASIGNADO (1)	RENDIMIENTO BRUTO (2)	COSTO DEL FIDEICOMISO HONORARIOS E LVA y OTROS		RENDIMIENTO NETO (4= 2-3)		PAGO A FIDEICOMISARIOS	REINTEGROS (6)		EJERCIDO NETO (7=5-6)	Transferencia a: (8)		SALDO OR EJERCER 3 = 1 + 4-7-5)
	-15	10.070.702.77	S 76,356.03	S 8.112.64		68,243.39	S	868,554.41	, , , , , , , , , , , , , , , , , , , 	S	868,554.41		S	11,876,422.75
ENE - 05	5	12,676,733.77 11.876,422.75			******	56,609.38	-	434,582.93		\$	434,582.93		\$	11,498,449.20
FEB - 05	1 5	11,498,449.20					-	787,366.19		\$	787,366.19		\$	10,776,141.76
MAR - 05	- 3 -	10,776,141.76						55,000.00		\$	55,000.00		\$	10,782,750.50
ABR - 05	. 5					74,472.33	-	491,126.30		\$	491,126.30		\$	10,366,096.53
MAY - 05	\$	10,782,750.50			*****	64,167.57	-	1,047,426.52		\$	1,047,426.52		\$	9,382,837.58



UNIVERSIDAD DE QUINTANA ROO



NUMERO DE CUENTA 27339-1 BBVA BANCOMER PROMEP/PRODEP GLOBAL Fecha de Actualización 29 de abril de 2019

06 MAY 2019

reconnections.	A	SIGNADO	RENDIMIENTO	COSTO DEL FIDEICOMISO	RENDIMIENTO	PAGO A	REINTEGROS	EJERCIDO	Transferencia a:	SALDO POR EJERCER
MES	7 0	10	ERUTO	HONORARIOS	NETO	FIDEICOMISARIOS		NETO	grafina (p. 1886) de production de la companya del companya del companya de la co	CONTRACTOR AND
Salahan ya Salah	auting:	with the Control	Sales Sales various	E I.V.A. y OTROS	Compression of the Control	Territoria de la compansión de la compan	And the second	(7=5-6)	(8)	(9 = 1 + 4-7-8)
CHARLES APPRICATE AND	THE PROPERTY.	(1)	(2)	(3)	(= 2-3)	(5)	(€)	(1-5-6)	(e)	-14 603 631
								\$ 453,053.80		\$ 8,992,285.5
JUL - 05	\$	9,382,837.58								\$ 8,684,824.42
AGO - 05	\$	8,992,285.53	\$ 69,328.01							\$ 8,194,050.03
	\$	8,684,824.42	\$ 62,616.60	\$ 8,374.59				********************************		\$ 7,762,605.63
	\$	8,194,050.03						\$ 485,657.04 \$ 730,841.64		\$ 7,079,123.03
	\$	7,762,605.63			\$ 47,359.04	\$ 730,841.64				\$ 6,388,164.20
DIC- 2005	\$	7,079,123.03		\$ 6,136.54		\$ 731,929.14				\$ 6,427,884.02
ENE - 06	. \$	6,388,164.20	\$ 43,239.82			\$		\$ -		\$ 5,856,128.33
FEB - 06	\$	6,427,884.02	\$ 8,738.12		\$ 5,818.76			\$ 577,574.45 \$ 357,370.86		\$ 5,550,758.88
MAR - 06	\$	5,856,128.33			\$ 52,001.41	\$ 357,370.86				\$ 4,717,664.92
ABR - 06	\$	5,550,758.88	\$ 29,721.25			\$ 860,359.47		\$ 860,359.47		\$ 4,261,930.62
MAY - 06	. \$	4,717,664.92	\$ 27,051.33					\$ 480,637.52		\$ 3,931,421.16
JUN - 06	\$	4,261,930.62			\$ 18,037.61			\$ 348,547.07		\$ 2,830,052.83
JUL - 06	\$	3,931,421.16	\$ 20,641.69		\$ 18,995.72	\$ 1,120,364.05		\$ 1,120,364.05 \$ 795,876.88		\$ 2,046,682.04
AGO - 06	\$	2,830,052.83	\$ 17,539.88							\$ 1,666,600.63
SEP - 06	\$	2,046,682.04	\$ 16,601.74	\$ 1,529.35	\$ 15,072.39	\$ 395,153.80		\$ 395,153.80		4 1,000,000.00
Asig.06 A/C	\$	1,329,287.00			\$ -			\$ -		\$ 2,995,887.63
SEP- 06	\$	2,995,887.63			\$ -			\$ -		\$ 2,605,736.15
OCT - 06	\$	2,995,887.63	\$ 20,524.12	\$ 263.82	\$ 20,260.30	\$ 410,411.78		\$ 410,411.78		2,000,730,73
Asig-06	5	2,237,866.00			\$ -			\$ -		\$ 4,843,602.15
OCT - 06	\$	4,843,602.15	307.02		\$ -			\$ -		\$ 3,950,554.08
NOV - 06	\$	4,843,602.15	\$ 12,065.44	\$ 2,467.47	\$ 9,597.97			\$ 902,646.04	-	\$ 3,956,766.4
DIC - 06	\$	3,950,554.08		\$ 4,327.95	\$ 6,212.39			\$ -		\$ 3,625,612.08
ENE - 07	\$	3,956,766.47		\$ 509.72				\$ 342,949.91		\$ 3,359,058.59
FEB - 07	\$	3,625,612.08		\$ 4,309.10	\$ 14,175.87			\$ 280,729.36		\$ 3,068,267.55
MAR -07	\$	3,359,058.59		\$ 2,806.22				\$ 307,042.36		\$ 2,842,039.45
ABR - 07	\$	3,068,267.55		\$ 2,560.26				\$ 240,006.38		\$ 2,623,175.00
MAY - 07	\$	2.842,039.45			\$ 17,226.14	\$ 236,090.59		\$ 236,090.59		\$ 2,138,679.50
JUN - 07	S	2,623,175.00		\$ 2,258.42				\$ 497,634.22		\$ 1,920,958.72
JUL - 07	\$	2,138,679.50		\$ 1,534.73				\$ 228,792.36		\$ 1,931,739.72
AGO - 07	\$	1,920,958.72		\$ 1,939.10	\$ 10,781.00			\$ -		\$ 1,737,142.5
SEP - 07	1 \$	1,931,739,72		\$ 2,947.46	\$ 10,870.08	\$ 205,467.23		\$ 205,467.23		\$ 1,151,142,5
Asig-07 A/C	\$	914,866.00			\$.			\$ -	V	\$ 2,652,008.5
SEP - 07	\$	2,652,008.57			\$.			\$ -		\$ 2,385,274.52
OCT - 07	\$	2,652,008.57	\$ 21,094.63	\$ 2,540.91	\$ 18,553.72	\$ 285,287.77		\$ 285,287.77		\$ 2,303,214.52
Asig-07 A/C	\$	5,764,228.00			s .			\$ -		\$ 8,149,502.52
OCT - 07	\$	8,149,502.52			\$ -			- 1		
NOV - 07	S	8,149,502.52		\$ 4,802.73	\$ 39,691.36			\$ 938,563.10		
DIC - 07	\$	7,250,630.78			\$ 56,353.41	\$ 637,488.75		\$ 637,488.75		\$ 6,669,495.44
Asig-07 A/C	\$	3,667,648.00			\$ -					e 40.007.440.4
DIC - 07	\$	10,337,143.44			\$ -			\$ -		\$ 10,337,143.44 \$ 9,543,212.72
ENE - 08	\$	10,337,143,44		\$ 8,387.30	\$ 53,161.83			\$ 847,092.55		
FEB - 08	\$	9,543,212.72			\$ 43,840.71			\$ 392,138.84		
MAR - 08	\$	9,194,914.59			\$ 46,943.55	\$ 392,848.95		\$ 392,848.95		\$ 8,849,009.11 \$ 8,109.522.11
ABR - 08	\$	8,849,009.19			\$ 42,885.00	\$ 782,372.00		\$ 782,372.00		71777
MAY - 08	\$	8,109,522.19			\$ 42,115.58			\$ 25,300.00		
JUN - 08	\$	8,126,337.77			\$ 37,538.63	\$ 398,606.46		\$ 398,606.46		
JUL - 08	\$	7,765,269.94			\$ 37,913.57	\$ 889,986.99		\$ 889,986.99		\$ 6,913,196.5
AGO - 08	\$	6,913,196.52				-		-		\$ 6,952,350.74
SEP - 08	S	6,952,350.74			***************************************			\$ 1,535,325.60		\$ 5,447,556.7





Fecha de Actualización 29 de abril de 2019

RENDIMIENTOS Y RECURSOS EJERCIDOS SEGÚN EL ESTADO DEL FIDEICOMISO No. 27339-1 DEL BANCO BANCOMER S.A. CON CORTE AL: 31 DE MARZO 2019.

MES		ASIGNADO	100000	NDIMIENTO ERUTO	COSTO DEL FIDEICOMISO HONORARIOS ENIVA y OTROS	RENDIMIENTO NETO (4= 2-3)	PAGO A FIDEICCMISARIOS (5)	REINTEGROS (6)	EJERCIDO NETO (7=5-6)	Transferencia a:	SALI POR EJE (9 = 1+	ERCER
OCT - 08	S	5,447,556.77	S	51,849.80	S 7,598.43	. \$ 44,251.37	S 676,715.29	\$ 29,851.58	\$ 646,863.71		\$ 4,84	44,944.43
ASIG-08 A/C	\$	5,990,968.00				\$ -			-		C 10.93	35,912.43
OCT - 08	S	10,835,912.43				<u> \$</u>		ļ	15			89,680.85
NOV - 08	\$	10,835,912.43	\$	78,347.41	\$ 10,908.56	\$ 67,438.85	\$ 413,670.43		\$ 413,670.43		\$ 10,40	19,000.00
ASIG-08 A/C	-	454,189.00	1			\$ -		The same of the sa	5			

S. E. P.

SUBSECRETARÍA DE FOUCACIÓN

TO LAKE TO BE

DIRECCIÓN GENERAL DE EN CACIÓN SUPERIOR UNIVERSA RIA DIRECCIÓN DE SUPERACIÓN ACADEMICA

6/11

UNIVERSIDAD DE QUINTANA ROO



NUMERO DE CUENTA 27339-1 BBVA BANCOMER PROMEP/PRODEP GLOBAL Fecha de Actualización 29 de abril de 2019

06 MAY 2019

RENDIMIENTOS Y RECURSOS EJERCIDOS SEGÚN EL ESTADO DEL FIDEICOMISO No. 27339-1 DEL BANCO BANCOMER S.A. CON CORTE AL: 31 DE MARZO 2019.

Sold State of	ASIGNADO	RENDIMIENTO	COSTO DEL FIDEICOMISO	RENDIMIENTO	PAGO A	REINTEGROS	EJERCIDO NETO	Transferencia a: DIREGO	SALDO U POR EJERCER
MES		BRUTO	HONORARIOS	NETO	FIDEICOMISARIOS	Service and a service of the		Total Control of the Control	
	A STATE OF STATE	Merchania realis	E I.V.A. y OTROS	第四条数据的第三条数据	(5)	(6)	(7=5-6)	(8)	(9=1+4-7-8)
	(1)	(2)	(3)	(4= 2-3)	(3)	1 (~/1			
				T-2	·		S -		\$ 10,943,869.85
NOV-08	\$ 10,943,869.85		2 224 40	\$ 73,113.94	S 1,165,939.14		\$ 1,165,939.14		\$ 9,851,044.65
DIC - 08	\$ 10,943,869.85			***************************************			\$ 486,500.78		\$ 9,430,465.22
ENE - 09	\$ 9,851,044.65						\$ 754,393.75		\$ 8,711,311.80
FEB - 09	\$ 9,430,465.22			*******************************			\$ 442,625.68		\$ 8,325,041.99
MAR - 09	\$ 8,711,311.80			***********************************	dame		\$ 463,387.11		\$ 7,902,432.81
ABR - 09	\$ 8,325,041.99			********************************	de la companya della companya della companya de la companya della		\$ 1,472,258.63		\$ 6,462,618.00
MAY - 09	\$ 7,902,432.81		The second secon				\$ 1,502,323.85		\$ 4,975,913.81
JUN - 09	\$ 6,462,618.00			********************************	7		\$ 886,103.38		\$ 4,103,577.59
JUL - 09	\$ 4,975,913.81	\$ 19,790.25	3 0,031.03	\$ -			\$ -		7 7 7 7 7 7 7 7 7 7 7 7 7 7 7 7 7 7 7 7
ASIG-09	\$ 3,214,658.00			is -			\$ -		\$ 7,318,235.59
JUL - 09	\$ 7,318,235.59	\$ 31,194.17	\$ 9,295.91		\$		\$ -		\$ 7,340,133.85 \$ 3,970,464.85
AGO - 09	\$ 7,318,235.59 \$ 7,340,133.85						\$ 3,388,544.09		\$ 3,970,464.85
SEP - 09	\$ 1,622,805.00	20,440.42		\$.			\$ -		\$ 5,593,269.85
ASIG-09	\$ 5,593,269.85			\$.			\$ -		\$ 4,911,410.62
SEP - 09 OCT - 09	\$ 5,593,269.85	\$ 15,540.46	S 2,141.48	\$ 13,398.98			\$ 695,258.21	-	\$ 3.650,798.61
NOV - 09	\$ 4,911,410.62			\$ 16,740.48	\$ 1,277,352.49		\$ 1,277,352.49		\$ 5,000,100.01
ASIG-09	\$ 2,905,243.00			\$.			\$		\$ 6,556,041.61
NOV - 09	\$ 6,556,041.61	X		\$.			\$ 4,000,307,07		\$ 5,539,356.75
DIC - 09	\$ 6,556,041.61	\$ 20,933.72	\$ 9,230.61				\$ 1,028,387.97 \$ 5,000.00	*	\$ 5,551,866.68
ENE - 2010	\$ 5,539,356.75		\$ 4,747.95				\$ 5,000.00 \$ 17,636.00		\$ 5,554,840.55
FEB - 2010	\$ 5,551,866.68						\$ 811,952.79		\$ 4,758,992.72
MAR - 2010	\$ 5,554,840.55	\$ 22,770.00	\$ 6,665.04				\$ 898,454.65		\$ 3,873,374.38
ABR - 2010	\$ 4,758,992.72	\$ 17,234.87					\$ 26,100.09		\$ 3,859,009.43
MAY - 2010	\$ 3,873,374.38						\$ 711,845.26		\$ 3,156,649.66
JUN - 2010	\$ 3,859,009.43						\$ 315,967.82		\$ 2,851,180.19
JUL - 2010	\$ 3,156,649.66	\$ 11,979.02	\$ 1,480.67		\$ 315,967.02	-	\$ -		
ASIG-2010	\$ 206,464.00			\$			\$ -		\$ 3,057,644.19
JUL - 2010	\$ 3,057,644.19		1 1 1 1 1 1 1	\$ 7460.00	\$ 283,609.08		\$ 283,609.08		\$ 2,781,204.11
AGO - 2010	\$ 3,057,644.19				+		\$ 364,102.15		\$ 2,424,501.02
SEPT - 2010	\$ 2,781,204.11				***		\$ 1,009,505.94		\$ 1,427,251.57
OCT - 2010	\$ 2,424,501.02		\$ 2,417.34	\$ 12,256.49	1,000,000.04		\$ -		
ASIG-2010	\$ 3,903,211.00			\$			\$ -		\$ 5,330,462.57
OCT - 2010	\$ 5,330,462.57		\$ 4,709.23	1	\$ 528,306.40		\$ 528,306.40		\$ 4,816,353.25
NOV - 2010	\$ 5,330,462.57						\$ 367,312.94		\$ 4,462,910.05
DIC - 2010	\$ 4,816,353.25						\$ 90,000.00		\$ 4,387,478.60
ENE - 2011	\$ 4,462,910.05	\$ 17,337.73					\$ 570,030.34		\$ 3,827,882.89
FEB - 2011	\$ 4,387,478.60	\$ 13,903.13 \$ 13,729.81			nir.		\$ (1,217,217.31		\$ 5,054,963.98
MAR - 2011	\$ 3,827,882.89				111		\$ 243,170.27		\$ 4,824,724.13
ABR - 2011	\$ 5,054,963.98		0,312.30	-T					\$ 8,933,483.87
ASIG-2011	\$ 5,013,595.00 \$ 9,838,319.13		\$ 2,878.75	\$ 23,368.5	928,203.77		\$ 928,203.77		\$ 8,933,483.87 \$ 8,382,150.47
MAY - 2011					\$ 574,295.07		\$ 574,295.07		\$ 7,236,688.06
JUN - 2011	\$ 8,933,483.87 \$ 8,382,150.47						\$ 1,165,340.72		\$ 7,257,523.47
JUL - 2011	\$ 7,236,688.06						\$		ψ 1,201,020.41
AGO - 2011	\$ 6,277,164.00						1 750 475 47	,	\$ 11,808,681.58
ASIG-2011 SEP - 2011	\$ 13,534,687.47		5,540.90				\$ 1,750,175.17		\$ 10,006,329.13
OCT - 2011	\$ 11,808,681.58			\$ 36,467.00			\$ 1,838,819.45	***	\$ 9,294,779.12
NOV - 2011	\$ 10,006,329.13				3 \$ 735,300.00		\$ 735,300.00		14 3149 41



10:01 a.m.



Fecha de Actualización 29 de abril de 2019

RENDIMIENTOS Y RECURSOS EJERCIDOS SEGÚN EL ESTADO DEL FIDEICOMISO No. 27339-1 DEL BANCO BANCOMER S.A. CON CORTE AL: 31 DE MARZO 2019.

MES		ASIGNADO (1)	RENDIMIENTO ERUTO	COSTO DEL FIDEICOMISO HONORARIOS E IVA Y OTROS	RENDIMIENTO NETO (4= 2-3)	Fi	PAGO A DEICOMISARIOS (5)	REINTEGROS	EJERCIDO NETO (7=5-6)	Transferencia a:	SALDO POR EJERCER (9 = 1 + 4-7-8)
L	-						1,103,674.65		S 1,103,674.65		\$ 8,214,659.7
DIC - 2011	S	9,294,779.12	\$ 30,369.92		***************************************	*******	the second secon	•	\$ 663,187.29		\$ 7,575,882.5
ENE - 2012	18	8.214.659.75	\$ 34,312.43	\$ 9,902.30		40,	663,187.29	<u> </u>	\$ 200,000.00		\$ 7,394,381.2
	- 0	7,575,882.59		\$ 8,632.15	\$ 18,498.64	\$	200,000.00		******************************		\$ 6,471,076.7
FEB - 2012	1.0			1		1 \$	943,724.25	\$ -	\$ 943,724.25		
MAR - 2012	1 \$	7,394,381.23	7				337,623.62	\$ -	\$ 337,623.62		\$ 6,152,584.5
ABR - 2012	1.\$	6,471,076.74	\$ 25,168.55	\$ 6,037.15	19, 13 1.40	J. W	231,023.02				

S. F. P.

SUBSECRETA FOUNDATION

06 MAY 2019

DIRECCIÓN GENERAL DE L'ULCACIÓN SUPERIOR UNIVERSITAÇÃO DIRECCIÓN DE SUPERACIÓN ACADEMICA

8/11

10:01 a.m.



UNIVERSIDAD DE QUINTANA ROO

Fecha de Actualización 29 de abril de 2019

06 MAY 2019

	ASIGNADO	RENDIMIENTO	COSTO DEL FIDEICOMISO	RENDIMIENTO	PAGO A	REINTEGROS	EJERCIDO	Transferencia a	SALDO
MES	ASIGNADO	BRUTO	HONORARIOS	NÈTO	FIDEICOMISARIOS		NETO :		POREJERCER
		20 (2)	E I.V.A.y OTROS	' 4= 2-3)	(5)	(6)	(7=5-6)	(8)	(9=1+4-7-8)
contraction of a	(*1°)		The second second second second second	Annually Village Park Francisco	104-1-0-0-0-1-0-1-0-0-0-0-0-0-0-0-0-0-0-				5 6 400 202 0
MAY - 2012	S 6,152,584.52	S 23,786,33	`\$ 7,976.90	\$ 15,809.43		\$ - 1			\$ 6,168,393.9 \$ 4,508,273.6
	\$ 6,168,393.95			\$ 15,318.74	\$ 1,675,439.02		\$ 1,675,439.02		\$ 7,194,926.6
	\$ 2,686,653.00	S -	-		\$.				\$ 7,016,517.9
	\$ 7,194,926.67				\$ 201,103.02	11	\$ 1,144,044.38		\$ 5,890,845.8
AGTO - 2012	\$ 7,016,517.95						***************		\$ 11,703,068.8
	\$ 5,812,223.00		\$ -						\$ 10,195,380.2
	\$ 11,703,068.82			***************************************			\$ 599,663.16		\$ 9,624,429.2
	\$ 10,195,380.27								\$ 9,319,735.74
	\$ 9,624,429.21								\$ 8,987,879.6
	\$ 9,319,735.74			** ************************************				1 1 1 1 1 1 1 1 1 1 1 1 1 1 1 1 1 1 1 1	\$ 8,811,126.1
	\$ 8,987,879.64					-	\$ 531,463.70		\$ 8,302,873.4
	\$ 8,811,126.18						\$ 524,741.98		\$ 7,804,498.6
	\$ 8,302,873.44		The state of the s		7		\$ 70,000.00		\$ 7,756,663.8
	\$ 7,804,498.67			********************************		-	\$ 1,238,519.60		\$ 6,530,442.6
	\$ 7,756,663.81				1,200,010.00	\$ -1			\$ 6,541,196.7
	\$ 6,530,442.61			***********************************	\$ 432,477.74		\$ 432,477.74		\$ 6,118,728.2
	\$ 6,541,196.73			\$ 16,160.48			\$ 1,489,761.02		\$ 4,645,127.7
	\$ 6,118,728.29			\$ 5,577.68			\$ 1,314,019.01		\$ 3,336,686.4
	\$ 4,645,127.75			********************************			\$ 758,458.07		\$ 2,582,786.9
	\$ 3,336,686.42 \$ 2,582,786.99						\$ (644,506,43)		\$ 3,233,191.8
	\$ 2,562,766.98 \$ 3,241,076.00		1						
1010 2010	\$ 6,474,267.86		\$ 3,317.72	\$ 4,516.49	\$ 819,484.20	\$ -			\$ 5,659,300.1
	\$ 5,659,300.15		The second secon	\$ 9,437.32		\$ -			\$ 5,434,638.4
	\$ 5,434,638.48			\$ 6,033.35					\$ 5,188,587.9
	\$ 5,188,587.96			· ** ******* ******* ******** ******* *** *** *** *** *** *** *** *** *** ** ** ** ** ** ** ** ** ** ** ** ** *					\$ 4,385,783.6
	\$ 4,385,783.62								\$ 4,159,084.0
	\$ 4,159,084.03				\$ 713,967.74		\$ 713,967.74		\$ 3,450,343.0
	\$ 3,450,343.0	at the same of the							\$ 3,097,427.6 \$ 2,907,246.1
	\$ 3,097,427.64			\$ 2,725.03		-	\$ 192,906.56		
	\$ 2,907,246.1			\$ 2,439.05			\$ 504,289.00		\$ 2,405,396.1 \$ 1,911,368.0
SEP-2014	\$ 2,405,396.10			\$ 1,884.75					
OCT-2014	\$ 1,911,368.09			\$ 1,295.64					\$ 1,752,050.5 \$ 1,596,529.5
NOV-2014	\$ 1,752,050.58			\$ 945.79	\$ 156,466.87	\$ -	\$ 156,466.87		\$ 1,080,025.0
PRIMERA ASIG	\$ 2,575,864.0	1							\$ 3,981,606.4
DIC-2014	\$ 4,172,393.50	5,996.82	\$ 2,047.27						
ENE-2015	\$ 3,981,606.4			\$ 4,899.22					\$ 3,585,420.3 \$ 3,058,415.6
FEB-2015	\$ 3,585,420.3	T							\$ 2,432,797.5
MAR-2015	\$ 3,058,415.6								\$ 2,432,737.3
ABR-2015	\$ 2,432,797.5		\$ 1,544.43						\$ 1,752,035.5
MAY-2015	\$ 2,193,439.9						\$ 443,363.10 \$ 50,000.00		\$ 1,703,108.0
JUN-2015	\$ 1,752,035.5	5 \$ 2,274.97							\$ 1,196,220.5
JUL-2015	\$ 1,703,108.0		\$ 1,183.73			-	********************************	1	\$ 585,862.4
AGTO-2015	\$ 1,196,220.5						***************************		\$ 585,862.4
SEP-2015	\$ 585,862.4	8 \$ -	S -	\$	\$	\$ -	3 -		+ 000,002.
PRIMERA ASIG- 2015									\$ 7,749,368.1
SEP-2015	\$ 8,448,970.4	8 \$ 15,698.87	\$ 6,546.08	\$ 9,152.79	\$ 708,755.10	\$ -	\$ 708,755.10		J 1,149,300.1



UNIVERSIDAD DE QUINTANA ROO

蔥

NUMERO DE CUENTA 27339-1 BBVA BANCOMER PROMEP/PRODEP GLOBAL

Fecha de Actualización 29 de abril de 2019

36 MAY 2019

MES		ASIGNADO	RE	ENDIMIENTO BRUTO	COSTO DEL FIDEICOMISO HONORARIOS		RENDIMIENTO NETO	PAGO A FIDEICOMISARIOS	REINTEGROS		EJERCIDO NETO	Transferencia a:	TO 100 P. C.	SALDO OR EJERCER
e salas in a partie		100		(2)	E IV.A. y OTROS		(4-23)	(5)	(6)		(7=5-6)	(8)		9 = 1 + 4-7-8)
A A SHE TO MAKE THE STATE OF	40 A CO.	(1)	A THE PROPERTY.	(2)	(3)	100000	(4-25)	Sarana and Contract C	establisher (1807), when the	S DAKIE	State Contraction of the Party			
OCT-2015	\$	7,749,368.17	S	17,232.74	\$ 6,998.78	\$	10,233.96			S	1,064,477.90		5	6,695,124.23
	\$	6,695,124.23	\$	15,595.39	\$ 6,494.60	5	9,100.79	\$ 1,124,968.85	\$ -	1,5	1,124,968.85		\$	5,579,256.17
CECUMDA	\$	408,959.00								1			- Silve	
	\$	5,988,215.17	5	14,312.40	\$ 5,599.98	S	8,712.42	\$ 367,759.18	\$ -	- \$	367,759.18		\$	5,629,168.41
	\$	5,629,168.41		14,125.10			9,366.10	\$		S			S	5,638,534.51
	\$	5,638,534.51		13,373.08			8,924.82	\$ 709,001.96	1\$ -	S	709,001.96		: \$	4,938,457.37
	\$	4,938,457.37		13,568.07		\$	9,617.22			S	502,808.57		\$	4,445,266.02
	\$	4,445,266.02		11,680.25	\$ 3,398.65	\$	8,281.60			S	502,878.00		\$	3,950,669.62 3,602,656.74
	\$	3,950,669.62	\$	10,924.95			7,732.20		The second second second second second	S	355,745.08		\$	2,669,512.44
	\$	3,602,656.74	\$	9,278.13			6,463.80			\$	939,608.10		\$	2,394,616.45
	\$	2,669,512.44	\$	7,920.40			5,954.12			\$	280,850.11		5	1,648,992.90
	\$	2,394,616.45		7,373.73			5,453.14			\$	751,076.69		\$	1,202,370.60
	\$	1,648,992.90		4,660.88			3,133.43			S	449,755.73		\$	1,202,370.60
OCT-2016	\$	1,202,370.60	\$		\$ -	\$		5	\$ -	1.3			+	1,202,010.00
PRIMERA ASIG- 2016	\$	6,341,696.00											S	7,555,875.48
OCT-2016	\$	7,544,066.60	\$	13,017.68			11,808.88		T	\$			\$	6,777,763.54
NOV-2016	\$	7,555,875.48	\$	27,362.84			19,331.32				797,443.26		\$	6,430,098.04
DIC-2016	\$	6,777,763.54	\$	29,301.44			23,699.69			\$	371,365.19		\$	5,816,787.05
ENE - 2017	\$	6,430,098.04	\$	28,347.84			22,638.14			\$	635,949.13		\$	5,837,868.74
FEB - 2017	\$	5,816,787.05	\$	25,979.75			21,081.69		\$ -				\$	5,084,035.50
MAR - 2017	\$	5,837,868.74	\$	28,021.68			22,956.75			\$	776,789.99		\$	4,834,658.69
ABR - 2017	\$	5,084,035.50		26,055.20			21,651.93				271,028.74		\$	4,770,749.60
MAY - 2017	\$	4,834,658.69		25,618.00			21,090.91				85,000.00 539,671.36		\$	4,251,802.55
JUN - 2017	\$	4,770,749.60		24,731.87			20,724.31			\$	469,834,48		\$	3,801,501.93
JUL - 2017	\$	4,251,802.55		23,231.09			19,533.86		100	\$	469,876.89		\$	3,349,591.67
AGTO - 2017	\$	3,801,501.93		21,334.14			17,966.63		1.0	\$	673,037.07		\$	2,691,654.03
SEPT - 2017	\$	3,349,591.67		17,838.68			15,099.43			\$	237,505.57		\$	2,466,666.71
OCT - 2017	\$		\$	14,848.72			12,518.25			\$	281,711.89		\$	2,196,045.84
NOV - 2017	\$	2,466,666.71	\$	13,101.49			11,091.02		1.7	\$	203,547.40		\$	2,002,937.01
DIC - 2017	\$			12,312.18			10,438.57		7	\$	65,164.22		S	1,947,302.09
ENE-2018	\$	2,002,937.01	\$	11,267.61			9,529.30 7,544.73			\$	328,169.69		\$	1,626,677.13
FEB-2018	\$	1,947,302.09	\$	8,987.01			6,657.71		T	15	444,271.93		\$	1,189,062.91
MAR-2018	\$	-1	-	7,839.94			5,120.18	3		******	216,946.39		\$	977,236.70
ABR - 2018	\$	1,189,062.91	\$	6,481.01			3,676.99			\$	154,289.00		\$	826,624.69
MAY - 2018	\$	977,236.70	\$	4,859.23			2,289.24			\$	221,911.76		\$	607,002.17
JUN - 2018	\$	826,624.69		3,433.34			16,073.96			\$	264,028.59		\$	2,883,940.87
JUL-2018 (*)	\$	3,131,895.50	\$	18,437.92 18,380.89	177		16,107.71			\$			\$	2,900,048.58
AGO-2018	\$	2,883,940.87	\$	10,380.89	2,2/3.10	9				···			1	
PRIMERA ASIG- 2018	\$	1,416,580.00											-	0.004130060
SEP-2018	\$	4,316,628.58	\$	24,259.24	\$ 3,078.43	3 \$	21,180.81	\$ 487,360.79	\$ -	\$	487,360.79		\$	3,850,448.60
OCT - 2018	\$	3,850,448.60	\$	24,425.47	\$ 3,195.59	\$	21,229.88	\$ 37,053.00	\$ -	\$	37,053.00		\$	3,834,625.48
NOV - 2018	\$	3,834,625.48	\$	22,685.15	\$ 2,808.55	5 \$	19,876.60	\$ 476,430.53	\$ -	\$	476,430.53		S	3,378,071.55
DIC - 2018	\$	3,378,071.55	\$	21,567.79	\$ 2,601.55	5 \$	18,966.24	\$ 243,189.64	\$	\$	243,189.64		\$	3,153,848.15







Fecha de Actualización 29 de abril de 2019

RENDIMIENTOS Y RECURSOS EJERCIDOS SEGÚN EL ESTADO DEL FIDEICOMISO No. 27339-1 DEL BANCO BANCOMER S.A. CON CORTE AL: 31 DE MARZO 2019.

MES		ASIGNADO (1)	R	ENDIMIENTO BRUTO	COSTO DEL FIDEICOMISO HONDRARIOS E I.V.A. y OTROS (3)	RENDIMIENTO NETO (4= 2-3)		PAGO A FIDEICOMISARIOS	F	REINTEGROS	EJERCIDO NETO (7=5-6)	Transferencia a:		SALDO OR EJERCER 0 = 1 + 4-7-8)
ENE-2019	c	3.153.848.15	S	20.918.15	\$ 3,746.48	\$ 17,171.67	S		\$		\$ -		s	3,171,019.82
FEB-2019	S	3,171,019.82		19,173.16		 15,775.32	\$		\$	-	\$ -		\$	3,186,795.14
MAR-2019	s	3,186,795.14	-	21,385.76	\$ 3,634.67	\$ 17,751.09	\$		\$		\$ -		S	3,204,546.23
TOTAL			\$	16,991,069.78	\$ 1,474,085.19	\$ 15,516,984.59	\$	117,231,624.59	\$	5,850,706.90	\$ 111,380,917.69	\$ -		

(*) Remanentes de programas autorizados por PRODEP por \$2'524,893.33

Dra. Lucelly Marianela Roldán Carrillo.

Responsable Institucional de PRODEP antes PROMEP.

Dr. Ángel Ezequiel Rivero Palomo. Rector



